



Feminist and Fierce







ONLINE VOTER REGISTRATION: https://voter.svrs.nj.gov/register

WOMEN'S MARCH 2021






ONLINE VOTER REGISTRATION: https://voter.svrs.nj.gov/register

WOMEN'S MARCH 2021



GRAB EM BY THE BALLOT!





ONLINE VOTER REGISTRATION: https://voter.svrs.nj.gov/register

WOMEN'S MARCH 2021



DO YOU NEED TO REGISTER TO VOTE?

YES, IF YOU...

- Have moved or have a change of address
- Have changed your name.
- Haven't voted in a while.

Online Voter Registration here:


https://voter.svrs.nj.gov/register





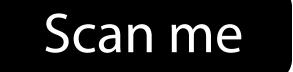
















Scan me









Scan me





Scan me



SUPPLIES

- POSTER BOARD/CARDBOARD
- GLUE/TAPE/ADHESIVE
- SCISSORS
- MARKERS
- DECORATION: GLITTER, STICKERS, CRYSTALS, FEATHERS, LEAVES,
 TWIGS BE CREATIVE WITH WHAT YOU MAY ALREADY HAVE AROUND
 YOU!

DIRECTIONS

- Pages 1 4 are examples of what you can do but you are not limited to this. Use your creativity! Social media is visually driven! Be as simple or grand as you'd like. Use magazine photos or free images.
- Page 5 is an informational sheet that you can handwrite on poster board and display OR print it at your local print shop and display.
- Page 6-8 are components in different sizes to use: our logo indicates our nonpartisan nonprofit charity for which you are a volunteer of, and the QR code for online voter registration.
- Cut a good sized hole in the center for folks to take selfies! Be sure to GLUE to QR code where it can be seen in the selfie. Tell folks the purpose is for them to make a difference to get folks to register to vote so don't crop out the QR code or URL.

REGISTER

Post with #NJVotes #NJElections #ATNJEF

NOTE: Marches do not allow signs with sticks or wooden dowels. Only hand-held or wearables are allowed. You can also do a double wearable poster board.

WANT TO WEAR A BADGE?

You need not have a badge but strangers feel more confident when they can see who is providing them information and establish the legitimacy.

This badge is for 3x4 inches using Avery 5392 BUT any brand/vendor providing the same name card dimensions as the Avery will work. You can also print on regular desk top paper and reduce your printing scale to fit whatever badge size you have.

Avery Name Badge Inserts:

https://smile.amazon.com/gp/product/B00007LVDM/ref=ppx_yo_dt_b_search _asin_title?ie=UTF8&psc=1

Badge Holder:

https://smile.amazon.com/gp/product/B07QMS3274/ref=ppx_yo_dt_b_search _asin_title?ie=UTF8&psc=1

Lanyard

https://smile.amazon.com/Lanyards-Badges-17-7-Inch-Lanyard-Durably/dp/B095X1J6YN/ref=sr_1_25? dchild=1&keywords=lanyard&qid=1631567690&s=office-products&sr=1-25

